Light is OSRAM

OSRAM

OT SLIM 250/220-240/24

Constant Voltage LED driver

Benefits

Long lasting and high reliability.
Slim cross section for installation flexibility.
Independent housing design to fit any applications.
Through loop input connection

Applications

Cove lighting, corridors, light boxes Suitable for indoor Class I & II luminaires. CLASS II protection

Approvals





Housing material: plastic, white * image for information purpose only

L	343 mm	Total length
L1	295 mm	Holes interaxis
В	60 mm	Width
Н	31,5 mm	Height

Valid only if printed on product. When not printed on product label, they are under evaluation.

Product Features

- Independent (Class II protection)
- SELV, V_{out}: 24,2 V
- t_a range -25...+45°C
- Overload/Over temperature/Short circuit protection, automatic, reversible
- T_c max = 80°C

- Low THD < 8%
- Low ripple < 5%
- Input voltage: 220–240 V_{AC} / 220–240 V_{DC}
- 50'000 h lifetime at T_c max **
- 5 years guarantee*

^{*10%} cumulated failure, ** 24 h = 14 h ON 10 h Standby

Electrical specification

	Item	Value	Unit	Remarks	
	Nominal line voltage	220 – 240	V _{ac}	EMI filter to be applied by installer if V _{DC} is used,	
	Normal line voltage	220 – 240	V_{DC}	to keep CE approval. (1)	
	Mains line frequency	0 / 50 / 60	Hz		
	AC voltage range	195.5 – 276	V	Permitted voltage range	
	DC voltage range	176 – 250	V	Permitted voltage range	
	Nominal current	1.26	А	Full load, 230 V _{ac} , 50 Hz	
	Total Harmonic Distortion (THD)	< 8	%	Full load, 230 V _{ac} , 50 Hz, see graphs	
١. ١	Power factor λ	> 0,95		Full load, 230 V _{ac} , 50 Hz, see graphs	
INPUT	Efficiency in full load	91	%	Typical, Full load, 230 V _{ac} , 50 Hz, see graphs	
Z	Device power loss	28	W	Full load, 230 Vac, 50 Hz, Typical	
	Intended for no-load application	No		Secondary switching not allowed	
	Protection class	II			
	Suitable for fixtures with prot. Class	I & II			
	Inrush current	70	А	Full Load, 240 V _{ac} , Cold Start	
	May verte non sinovit buschen.			Duration = 700 μs, 50% / 50% I _{pk}	
	Max. units per circuit breaker:				
	Max. ECG no. on circuit breaker 25 A (C)	6			
	Max. ECG no. on circuit breaker 32 A (C)	8	\ \ \ \ \ \ \ \ \ \ \ \ \ \ \ \ \ \ \		
	Nominal voltage	24.2	V	@ 000 040 V	
	Voltage accuracy	± 5	% V	@ 220 – 240 V _{ac}	
	Open circuit voltage Max.	25			
1	Voltage range	23.3 - 25	V %	Disple / gyarage @ 400 Hz; Full lead	
DUTPUT	Voltage ripple	± 5 250	% W	Ripple / average @ 100 Hz; Full load	
10	Nominal output power	250	W		
	Maximum output power		W	DE ()) TUD and EMI varified between 100 250 W	
	Power range Leakage current	0 – 250 < 0.7	mA	PF (λ), THD and EMI verified between 100-250 W 240 V _{ac}	
	Galvanic isolation	SELV	IIIA	Z40 Vac	
	Ambient temperature range	-25+45	°C		
	Ambient temperature range	-23143	0	Measured on T _c point indicated of the prod label,	
	Max. temperature at T_{c} test point	+80	°C	T _a not exceeded	
	Storage temperature range	-40+85	°C		
	Permitted rel. humidity during operation	5 – 85	%	Not condensing	
	Surge capability (L vs N)	1	kV	acc to. EN 61547	
	Environmental rating	Indoor			
AL	IP protection class	IP 20			
L N	Mains switching cycles	> 50000	cycles	@ T _a = 25°C	
ENVIRONMENTAL	Expected ECG lifetime	50000	h	@ $T_a = 45$ °C, $T_c = 80$ °C and 10% failure rate, 14 h ON and 10 h stand-by per day	
VIR	Intended for no-load operation	No		7,1	
E N	Overheating protection	Yes		Auto reversible	
	Overload protection	Yes		Auto reversible	
	Short-circuit protection	Yes		Auto reversible	
	Type of connection	Cables			
	Dimensions	343 x 60 x 31	mm	LxWxH	
	Holes interaxis	295	mm		
	Weight	880	g		
	Casing material	Plastic		White RAL9010	

^{(1):} EMI filter to be installed only on DC operation to keep CE approbation. ENEC is not valid in DC operation

^{(2):} Stand-by and secondary switching is not allowed

Protection

Over temperature, Overload, Short-circuit. Auto reversible.



	Terminal	Screw terminal		Through loop 2L / 2N
	Wire peeling length	5	mm	
5	Cable cross section	0.75 - 1.5	mm²	H05VV-H2/F 2X0.75 mm ²
Ë				H03VV-H2/F 2x0.75 mm ²
_				H05VV-F 2x1.5 mm ²
		20	AWG	
	Terminal	Screw terminal		2 LED+ / 2 LED-
	Wire peeling length	5	mm	
5	Cable cross section	0.75 - 1.5	mm²	H05VV-H2/F 2X0.75 mm ²
₽				H03VV-H2/F 2x0.75 mm ²
				H05VV-F 2x1.5 mm ²
0		20	AWG	

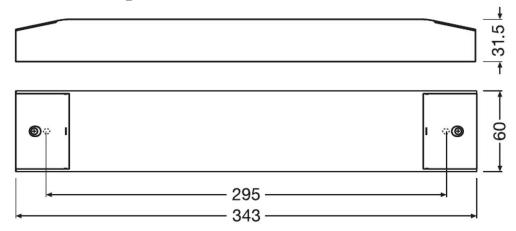
Led wire length

EMI pass verified with wire length of 2 m, from the ECG to the LED module at full load.

Wiring longer than 2 m from ECG to LED module is possible, but site installation conditions may interfere with EMI with these longer cables. EMI is therefore not verified in this condition.

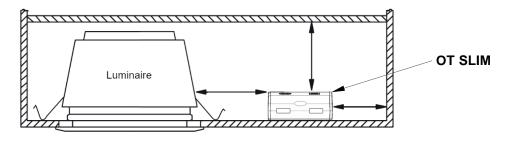
For longer lengths than 2 m, appropriate cable cross section must be carefully selected to reduce voltage drop.

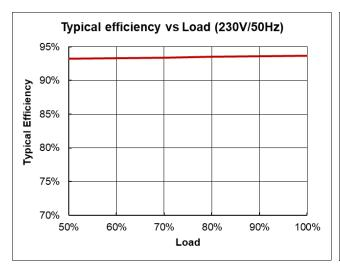
Product drawing

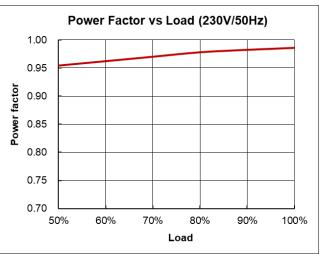


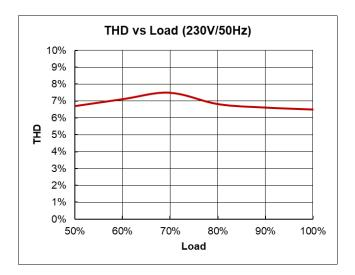
Installation requirements

It is suggested to keep the side and top of the driver at sufficient distance from other surfaces or other devices to avoid overheating.

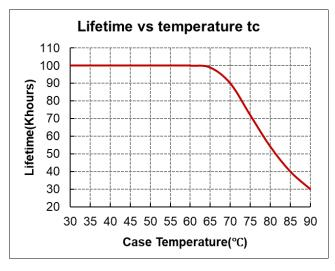


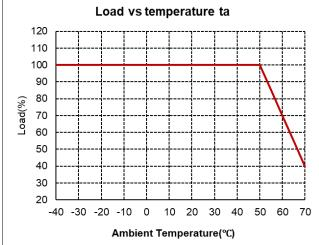






OT SLIM 250/220-240/24





Remarks

- Output short circuit protection: auto reversible when fault removed
- Output overload protection: auto reversible when fault removed
- Over temperature protection: the unit is protected against temporary overheating by shutting the unit down, auto reversible when temperature decreases
- Dimming compatibility: the OT SLIM driver is able work with OSRAM dimmer as dimmable solution.
 For example: OTi DALI DIM, OT DIM, OT RGBW DIM, OT BLE DIM. It is recommended to check the performance of total system in design-in stage.
- Application: the driver is intended for supply power to 24 V LED light sources like but not limited to –
 OSRAM LINEARlight FLEX® and Tec Flex LED flexible strips, OSRAM BackLED® and BoxLED® 24 V
 modules, OSRAM LINEARlight® Rigid FINESSE systems.
- Use of product under V_{DC}: EMI filter to be applied by installer if V_{DC} is used, to keep CE approval.
 ENEC approbation is not valid in DC operation
- No-load conditions: hot plug-in or secondary switching of LEDs is not permitted. Please take care to switch the driver off via L.
- Intended for use with LED modules.
- The forward voltage of the LED light source shall be within the defined operating window of the control gear in all operating conditions including dimming if applicable.
- Ecodesign regulation information:

Intended for use with LED modules. The forward voltage of the LED light source shall be within the defined operating window of the control gear in all operating conditions including dimming if applicable. Separate control gear and light sources must be disposed of at certified disposal companies in accordance with Directive 2012/19/EU (WEEE) in the EU and with Waste Electrical and Electronic Equipment (WEEE) Regulations 2013 in the UK. For this purpose, collection points for recycling centres and take-back systems (CRSO) are available from retailers or private disposal companies, which accept separate control gear and light sources free of charge. In this way, raw materials are conserved and materials are recycled.

Standards

Ordering information

EN 61347-1

EN 61347-2-13

EN 55015

EN 61547

EN 61000-3-2

EN 61000-3-3

EN 60598-1

EN 62384

Product name	EAN 10	EAN 40	Pieces / Shipping carton
OT SLIM 250/220-240/24	4062172135917	4062172135924	10

OSRAM GmbH

Head Office: Marcel-Breuer-Strasse 6 80807 Munich, Germany Phone +49 89 6213-0 www.osram.com

Edition: 31 Aug 2021



Ver: 1.3 Status: Final Page 5/5 Misprints and technical changes excepted