
3M Telecommunications

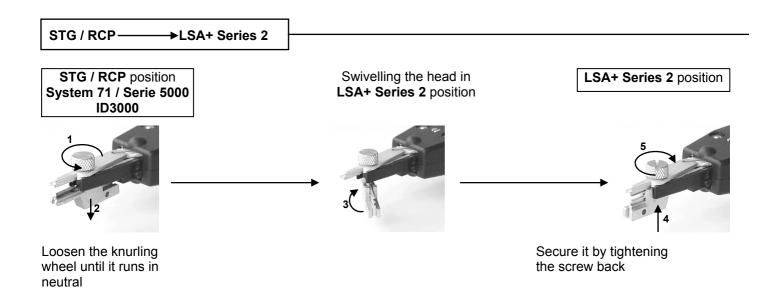
Installation instructions

09/2011

Connection tool SOR-OC PKSI-S

INSTRUCTIONS to change head position of connection tool SOR-OC PKSI-S








INSTRUCTIONS to use the body tools of SOR-OC PKSI-S

Hook working position.



Tool blade working position.



Important Notice

3M does not accept responsibility or liability, direct or consequential, arising from reliance upon any information provided and the user should determine the suitability of the products for their intended use. Nothing in this statement will be deemed to exclude or restrict 3M's liability for death or personal injury arising from its negligence. All questions of liability relating to 3M products are governed by the seller's terms of sales subject where applicable to the prevailing law. If any goods supplied or processed by or on behalf of 3M prove on inspection to be defective in material or workmanship, 3M will (at its option) replace the same or refund to the buyer the price of the goods or services.

Except as set out above, all warranties and conditions, whether express or implied, statutory or otherwise are excluded to fullest extent permissible at law. 3M, Crimplok, Dynatel, Fibrlok, MS2, Scotchlok, SLIC, Volition, and VF45 are trademarks of 3M.



3M Telecommunications

Europe, Middle East & Africa c/o 3M Deutschland GmbH Carl-Schurz-Strasse 1 . 41453 Neuss . Germany Tel: ++49 (0)2131 / 14-5999 ++49 (0)2131 / 14-5998 Fax:

Internet: www.3MTelecommunications.com